

## Joining a Zoom meeting

Your Favorite Professor is inviting you to a scheduled Zoom meeting.

Join Zoom Meeting

https://marymount.zoom.us/j/466035143

After being invited to a meeting via email or blackboard, click the link to begin downloading zoom.

Meeting ID: 466 035 143

One tap mobile

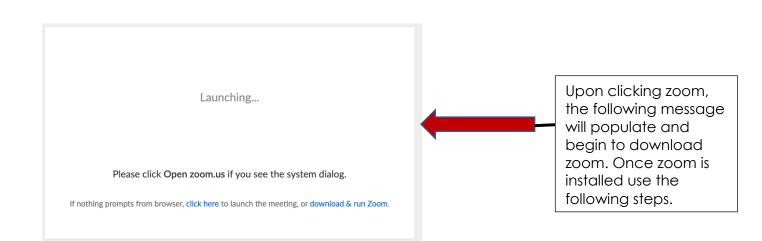
- +16465588656,,466035143# US (New York)
- +16699006833,,466035143# US (San Jose)

Dial by your location


- +1 646 558 8656 US (New York)
- +1 669 900 6833 US (San Jose)

Meeting ID: 466 035 143

Find your local number: https://marymount.zoom.us/u/adxX6qwchj

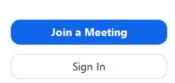


1. Open the Zoom desktop client.



- 2. Join a meeting using one of these methods:
  - · Click Join a Meeting if you want to join without signing in.





· Sign in to Zoom then click Join.

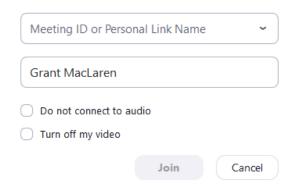


3. Enter the meeting ID number and your display name.

name to appear.

- If you're signed in, change your name if you don't want your default
  - · If you're not signed in, enter a display name.

## Join a Meeting



4. Select if you would like to connect audio and/or video and click Join.

Once zoom is installed follow these steps, start here: